

How Does Colorado Stack Up? The State's Economy from a National and State Perspective



Western Interstate Commission for Higher Education (WICHE)

"Creating a Vision for the Future" Education Summit

June 8, 2007

Scott Pattison Executive Director National Association of State Budget Officers



Current Fiscal Situation





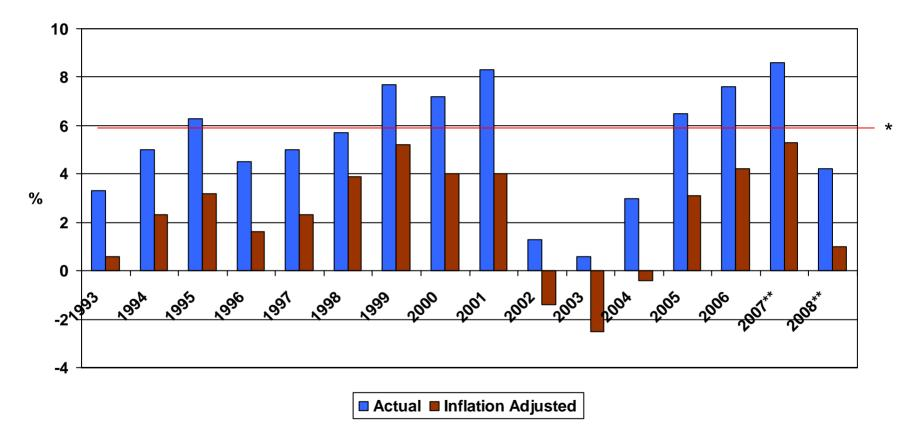
The Current Fiscal Situation

- Fiscal 2006 state finances were strong and stable
- Overall fiscal 2007 state finances continue to be in good shape, although some pockets of weakness
- Somewhat tighter fiscal conditions expected in fiscal 2008, but growth expected
- Competition for dollars continues:
 - Medicaid, pensions, IT, transportation, education, corrections, accounting changes



Above Average Expenditure Growth in Fiscal '07

General Fund Expenditure Growth (%)



*29-year historical average rate of growth is 6.5 percent

**Fiscal 07 numbers are estimated; fiscal 08 reflect recommended budgets

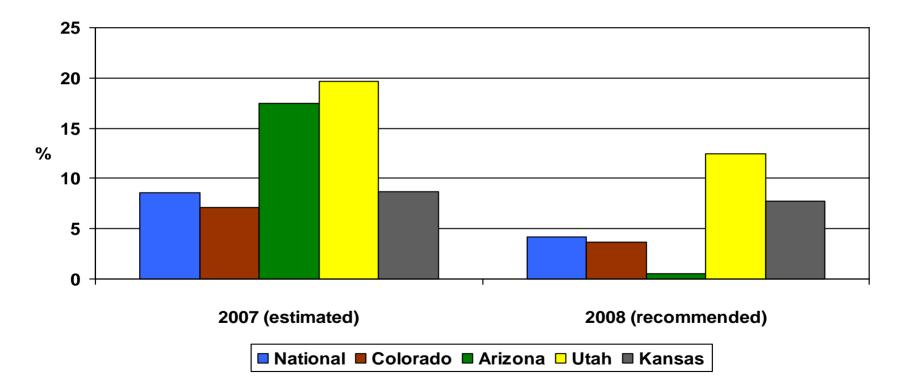
Source: NASBO June 2007 Fiscal Survey of States

NASBO



Expenditure Growth in Selected States

All States General Fund Expenditure Growth Rate Compared to Selected States General Fund Growth Rate

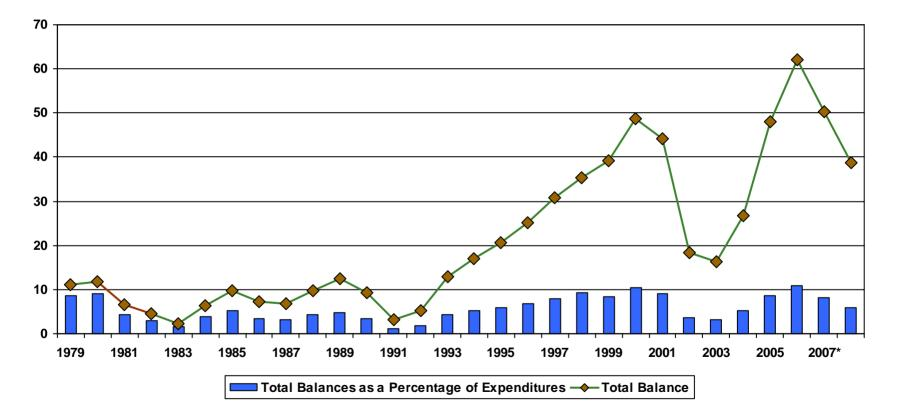






Balances Remain Healthy; Some Decline Likely for Fiscal 2008

Total Year-End Balances and Total Year-End Balances as a Percentage of Expenditures, Fiscal 1979-Fiscal 2008 (Recommended)



NASBO

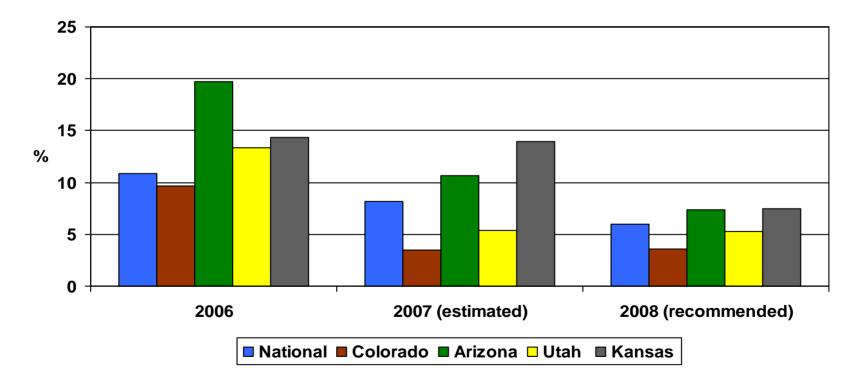
Source: NASBO June 2007 Fiscal Survey of States

6



Balances in Selected States

All States Balances as Percentage of Expenditures Compared to Selected States Balances as Percentage of Expenditures

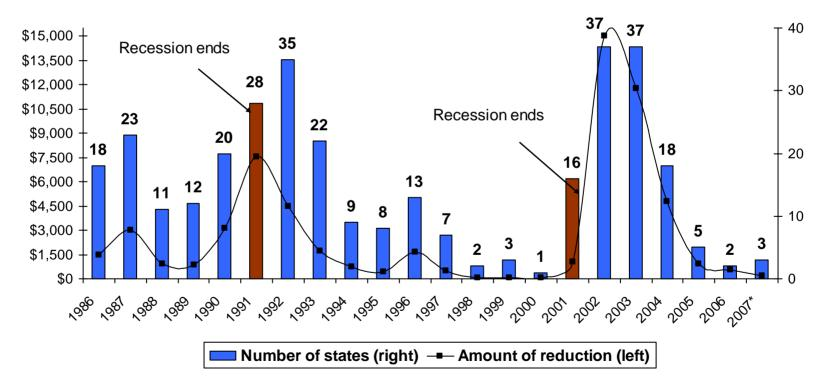






Budget Cuts have Declined Since Early 2000's Downturn

Budget Cuts Made After the Budget Passed, Fiscal 1986-Fiscal 2007 (\$ millions)



*MI, WI, and RI have made budget cuts so far in fiscal 2007

Source: June 2007 Fiscal Survey of States





Spending Pressures





Competing Spending Pressures

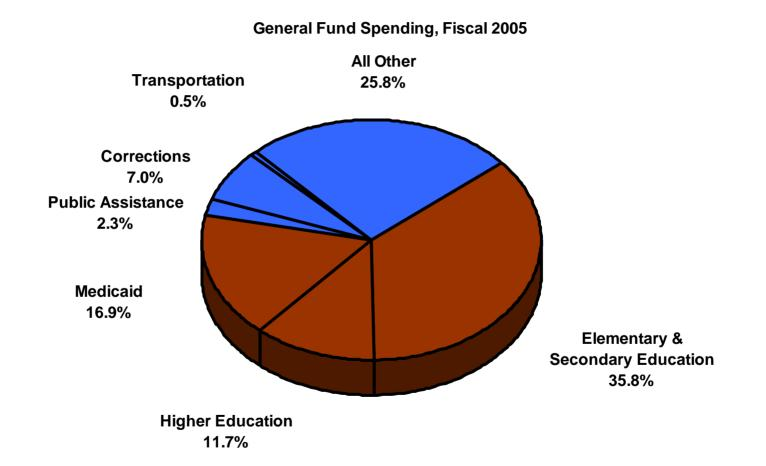
- Medicaid and Health Care
- K-12 Increases
- Higher Education
- Demographic Changes
- Infrastructure
 Pensions







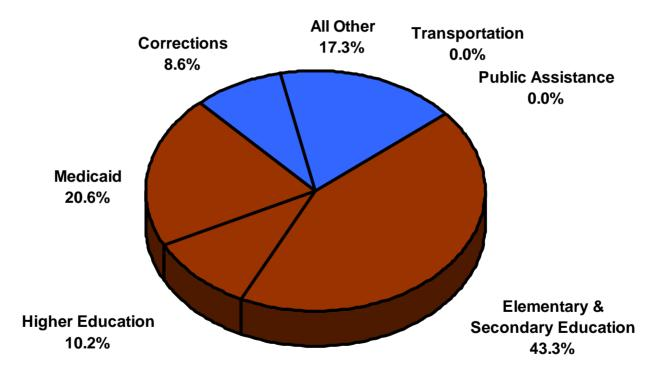
Education and Health Care: Now 64% of General Fund Spending







Education and Health Care in Colorado: 74% of General Fund Spending



Colorado General Fund Spending, Fiscal 2005

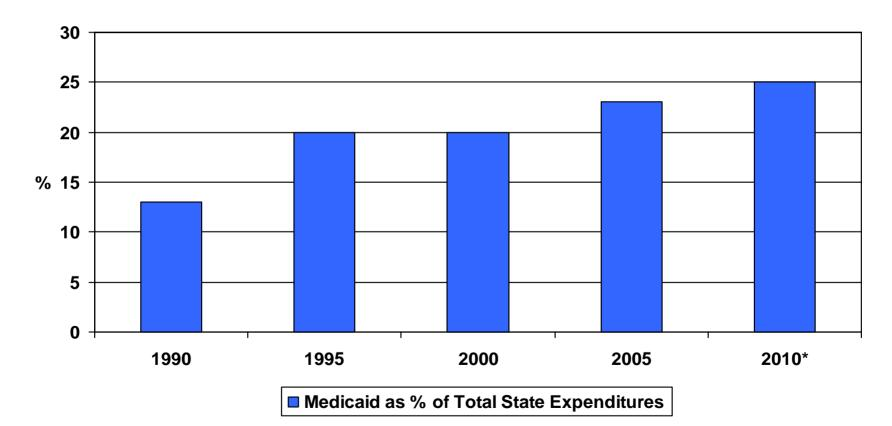
Source: NASBO 2005 State Expenditure Report





Medicaid Spending

Total Medicaid Spending as Percentage of Total State Expenditures



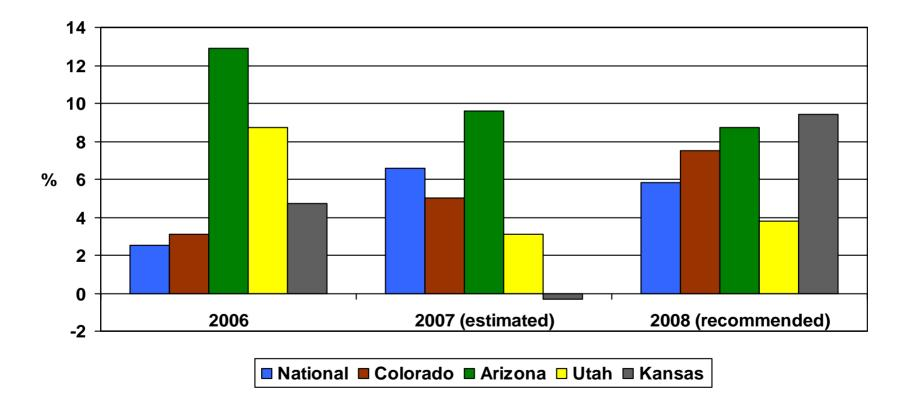
NASBO

Source: NASBO State Expenditure Report



Medicaid Growth in Selected States

All States Total Medicaid Growth Rate Compared to Selected States Total Medicaid Growth Rate

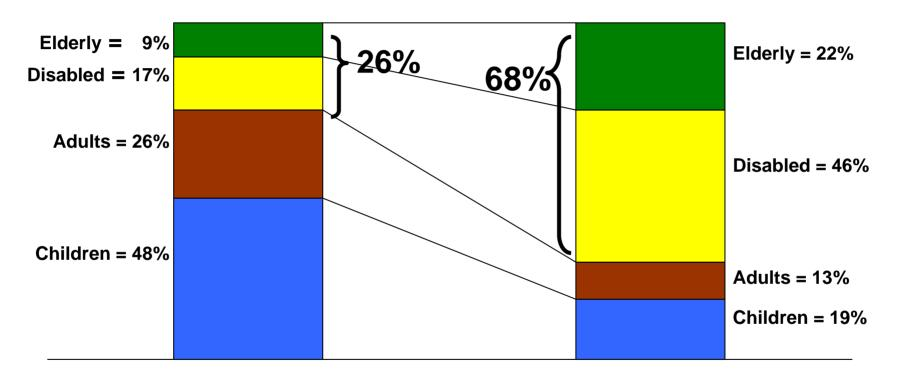


Source: NASBO June 2007 Fiscal Survey of States





68% of Medicaid Spending on Benefits in 2007 is for Elderly and Disabled



Enrollees 2007 U.S. Total = 62.2 million

Expenditures U.S. Total = \$305 billion in 2007

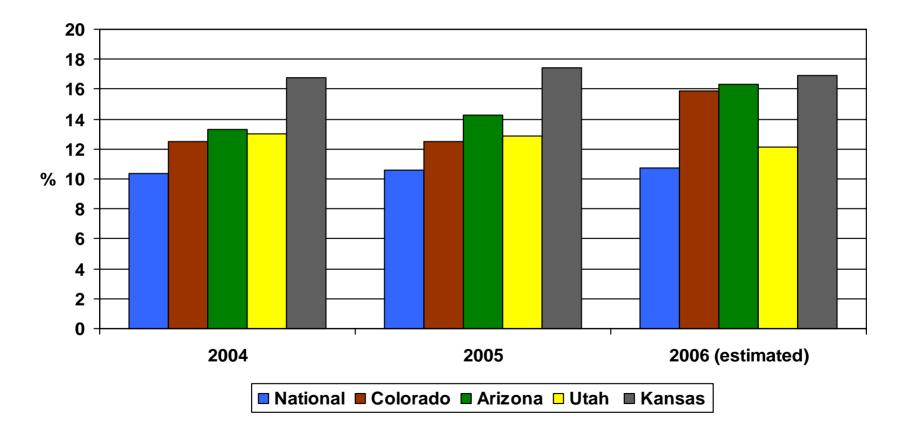
Source: Vernon Smith, Health Management Associates





Higher Education in Selected States

Higher Education Expenditures as a Percent of Total Expenditures

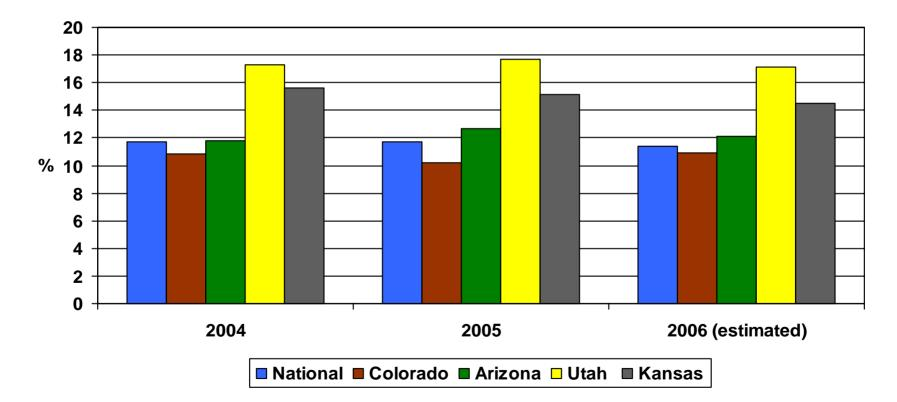


Source: NASBO 2005 State Expenditure Report



Higher Education in Selected States – General Fund

General Fund Higher Education Expenditures as a Percent of Overall General Fund Expenditures

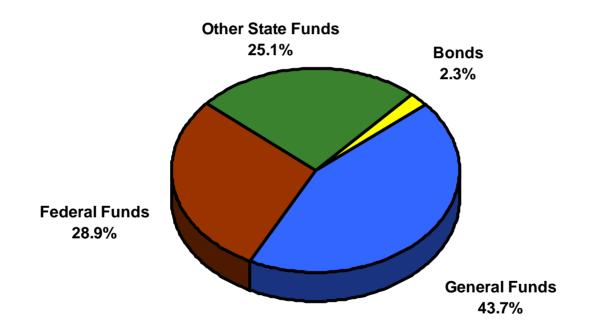


Source: NASBO 2005 State Expenditure Report



National Spending by Funding Source (Percentage)

Total State Expenditures By Funding Source, Fiscal 2005

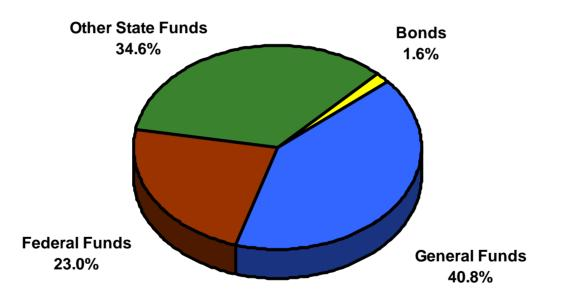






Colorado Spending by Funding Source (Percentage)

Total State Expenditures By Funding Source, Fiscal 2005



Source: NASBO 2005 State Expenditure Report





Outlook





State Fiscal Outlook

- Revenue and spending growth likely to slow
 - Balances are healthy, Calendar Year '07 looks good
 - Housing decline and a slowing economy could be problematic
- Tough competition for state general funds
- Long-term federal fiscal imbalance threatens funds to states
 - Deficits
 - Increasing defense, retirement and health care costs







www.nasbo.org

