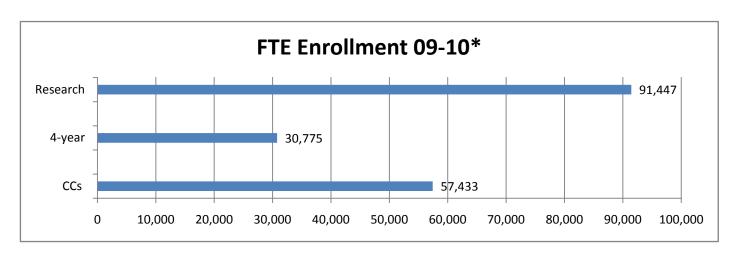
FTE Graduate & Undergraduate Enrollment (Resident and Non-Resident) 2009-10*

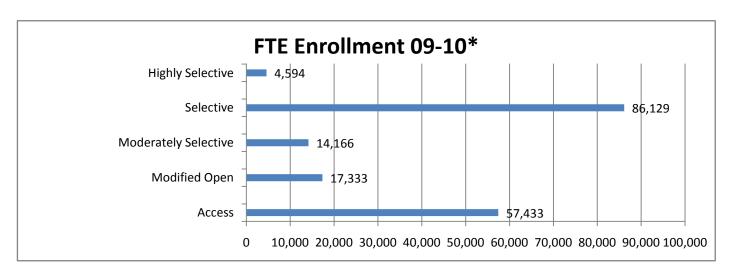
Research	4-year
Mines – 4,594	Adams – 2,169
CSU – 22,812	Ft Lewis – 3,487
CSU-P – 4,211	Mesa – 5,928
CU-Boulder – 27,332	Western – 1,858
UCD – 15,494	Metro – 17,333
UCCS - 7,046	
UNC - 9.958	

Community Colleges 13 colleges – 57,433 (excludes Aims and CMC)

The distribution of students (FTE)¹ using the basic 3-tier classification and admissions classification:



Highly Selective Selective Moderately Sel Modified Open Open Access School of Mines CSU-Ft C Adams Metro CCs Ft Lewis CSU-P **CU-Boulder** Mesa **UCCS** Western UCD UNC



¹ Final FTE Student Enrollment Report, DHE.

^{*2009-10} Data is projected.

FTE Resident Undergraduate Enrollment 2008-09²

Research

Mines - 2,744 CSU - 16,120 CSU-P - 3,300CU-Boulder - 15,917

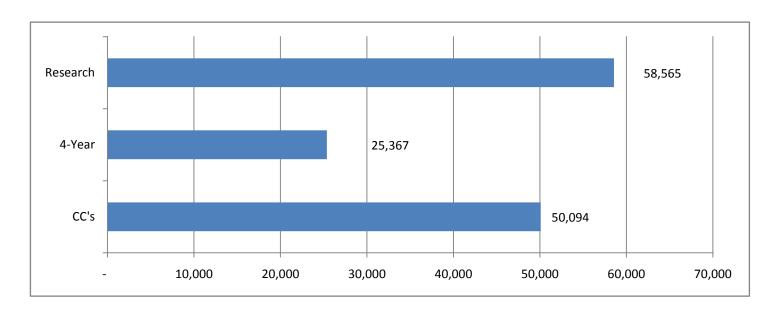
UCD - 7,124UCCS - 5,423 UNC - 7,937

4-year

Adams - 1,383 Ft Lewis - 2,426 Mesa - 4,484 Western - 1,453 Metro - 15,621

Community Colleges

15 colleges - 50,094 (includes Aims and CMC)



Highly Selective School of Mines

Selective CSU-Ft C Ft Lewis **CU-Boulder UCCS** UCD

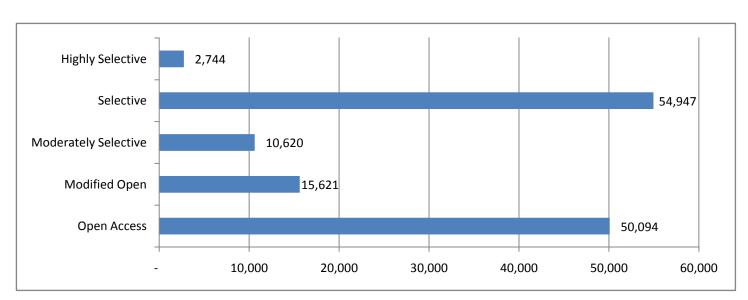
Moderately Sel Adams

CSU-P Mesa Western **Modified Open**

Metro

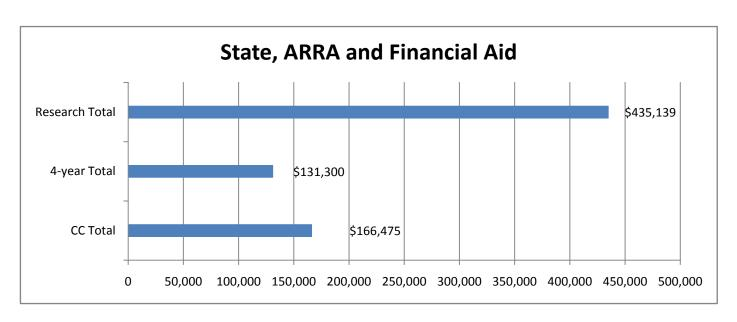
Open Access

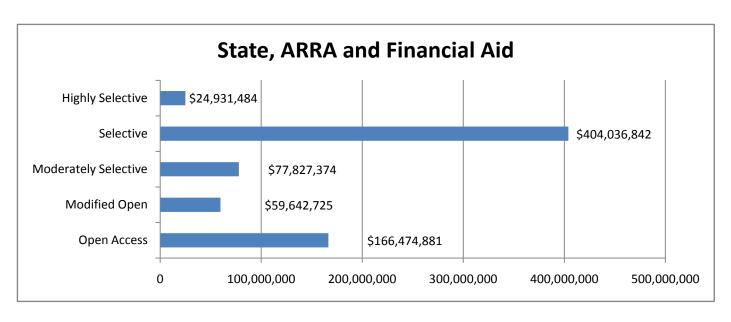
Community Colleges



² Final FTE Student Enrollment Report, DHE

The distribution of state dollars, 2008-09 (including federal stimulus dollars) and financial aid:

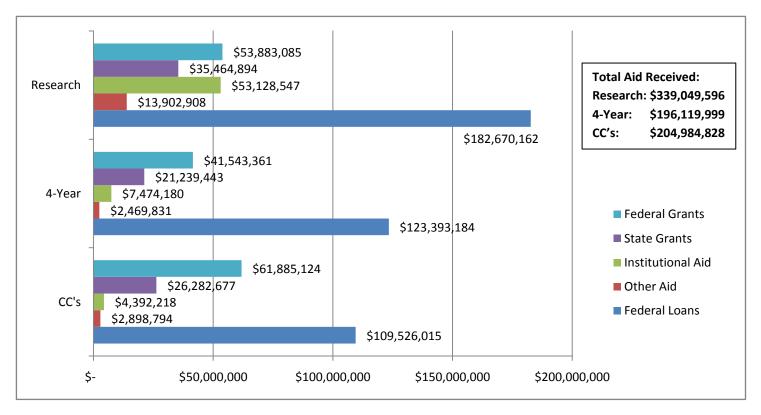


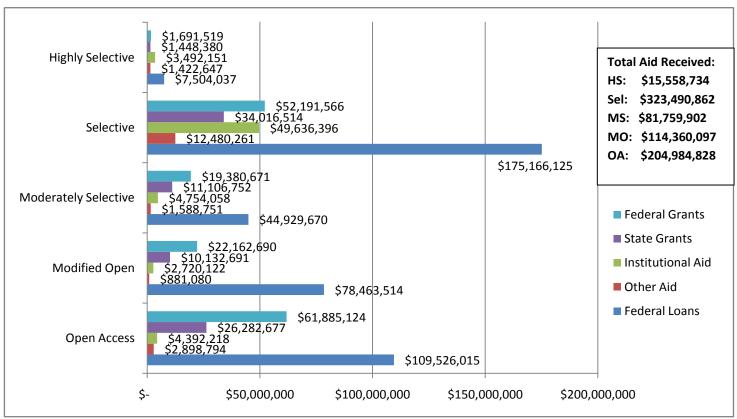


	State and ARRA	Financial aid	Total
Community Colleges	\$142,320,783	\$24,154,098	\$166,474,881
Adams state	\$14,608,449	\$2,143,593	\$16,752,042
Fort Lewis	\$12,736,330	\$1,367,493	\$14,103,823
Mesa	\$24,005,607	\$3,647,852	\$27,653,459
Western	\$12,173,017	\$974,490	\$13,147,507
Metro	\$49,713,412	\$9,929,313	\$59,642,725
Mines	\$23,237,386	\$1,694,098	\$24,931,484
CSU	\$101,671,475	\$9,131,528	\$110,803,003
CSU-Pueblo	\$16,981,727	\$3,292,639	\$20,274,366
CU-Boulder	\$86,283,006	\$8,063,838	\$94,346,844
UCD	\$99,874,843	\$8,723,836	\$108,598,679
UCCS	\$22,941,600	\$3,859,103	\$26,800,703
UNC	\$44,086,311	\$5,297,478	\$49,383,789

Financial Aid Distribution by Institution Type³

(FY09, Resident, Undergraduates, enrolled at least half time with a FASFA on file.)





³ FY2009 SURDS financial aid file

Distribution of financial aid dollars, 2008-09:

	Federal Grants	State Grants	Institutional Aid	Other Aid	Federal Loans	Total
Community Colleges	\$61,885,124	\$26,282,677	\$4,392,218	\$2,898,794	\$109,526,015	\$204,984,828
Adams State	\$4,264,357	\$2,429,106	\$846,432	\$295,816	\$7,524,945	\$15,360,656
Fort Lewis College	\$2,196,436	\$1,788,070	\$1,508,443	\$293,653	\$6,271,849	\$12,058,451
Mesa State	\$6,410,844	\$3,995,724	\$1,229,337	\$26,303	\$16,442,974	\$28,105,182
Western State	\$1,539,420	\$1,059,874	\$1,035,420	\$284,854	\$4,035,328	\$7,954,896
Metro	\$22,162,690	\$10,132,691	\$2,720,122	\$881,080	\$78,463,514	\$114,360,097
School of Mines	\$1,691,519	\$1,448,380	\$3,492,151	\$1,422,647	\$7,504,037	\$15,558,734
CSU	\$14,483,510	\$8,530,455	\$11,330,461	\$4,107,049	\$48,243,584	\$86,695,059
CSU-Pueblo	\$7,166,050	\$3,622,048	\$1,642,869	\$981,778	\$16,926,423	\$30,339,168
CU-Boulder	\$15,457,328	\$8,051,204	\$21,387,416	\$3,671,887	\$41,269,848	\$89,837,683
UCD	\$8,387,672	\$5,472,717	\$5,578,536	\$1,419,590	\$34,991,033	\$55,849,548
UCCS	\$5,737,042	\$4,186,884	\$3,737,509	\$1,059,115	\$19,057,612	\$33,778,162
UNC	\$5,929,578	\$5,987,184	\$6,094,031	\$1,928,967	\$25,332,199	\$45,271,959