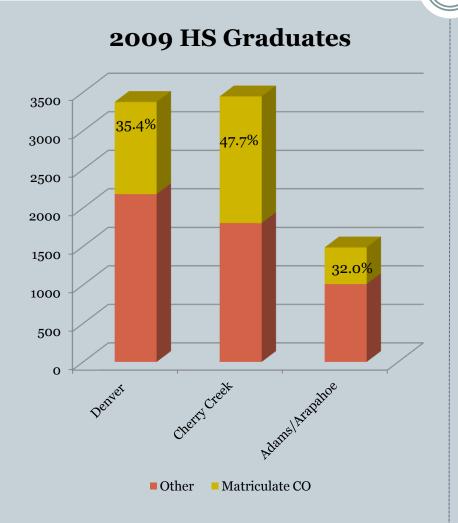
Denver Public Schools Postsecondary Data Overview

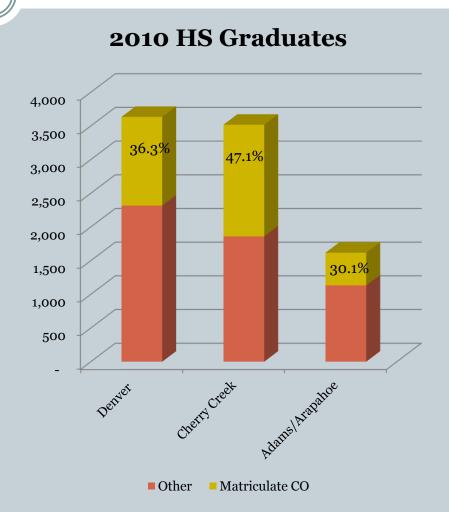
Denver Education Compact

COLORADO DEPARTMENT OF HIGHER EDUCATION

DR. BETH BEAN
DIRECTOR OF RESEARCH AND INFORMATION

HS Graduates and College Matriculation



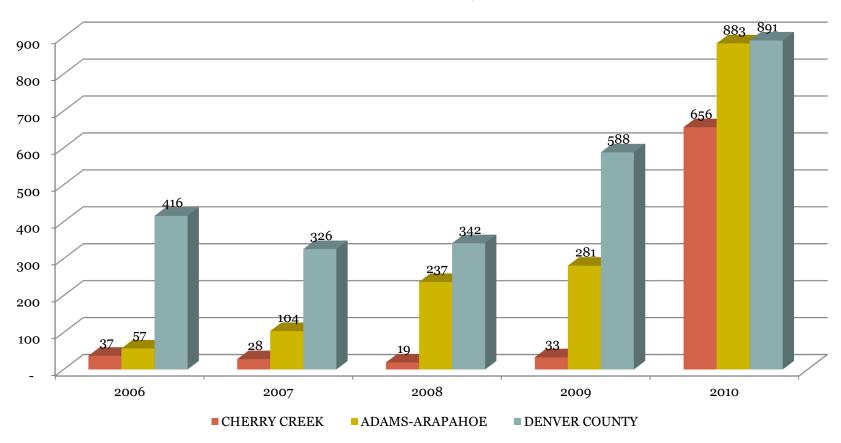


Colorado Public Postsecondary Enrollment

DPS COLLEGE MATRICULATION	2008	2009	2010
Grand Total	1,370	1,184	1,669
Community College of Denver	252	332	469
Metropolitan State College of Denver	254	144	174
University of Colorado at Boulder	152	156	172
Colorado State University	136	65	140
University of Northern Colorado	66	85	121
University of Colorado Denver	146	105	98

Concurrent Enrollment

Concurrent Enrollment (PSEO, Concurrent, ASCENT, or Other)



DPS Remediation

	()				
	ı ı	Percent Assigned to Remediation			
	2010	2009	2008	2007	
ABRAHAM LINCOLN HIGH SCHOOL	78.6%	68.9%	78.2%	60.5%	
DENVER SCHOOL OF THE ARTS	19.0%	25.6%	33.3%	50.0%	
EAST HIGH SCHOOL	38.5%	43.4%	33.3%	43.5%	
GEORGE WASHINGTON HIGH SCHOOL	60.0%	54.8%	56.0%	54.3%	
	30.070	0 11070	00.070	0	
JOHN F KENNEDY HIGH SCHOOL	62.7%	62.7%	60.0%	57.5%	
	02.171	020,75	001071	0.1071	
MONTBELLO HIGH SCHOOL	71.8%	72.5%	79.1%	70.3%	
	,				
NORTH HIGH SCHOOL	72.1%	75.0%	65.1%	71.9%	
			0012,1		
SOUTH HIGH SCHOOL	68.8%	61.8%	63.6%	55.6%	
THOMAS JEFFERSON HIGH SCHOOL	57.3%	46.7%	42.9%	46.2%	
	3.13.1	1311,1	1.2.7.2		
UNIVERSITY OF DENVER HS	90.7%	86.8%	80.8%	76.1%	



Total CO K-12

Teachers = 74,501

Total DPS Teachers

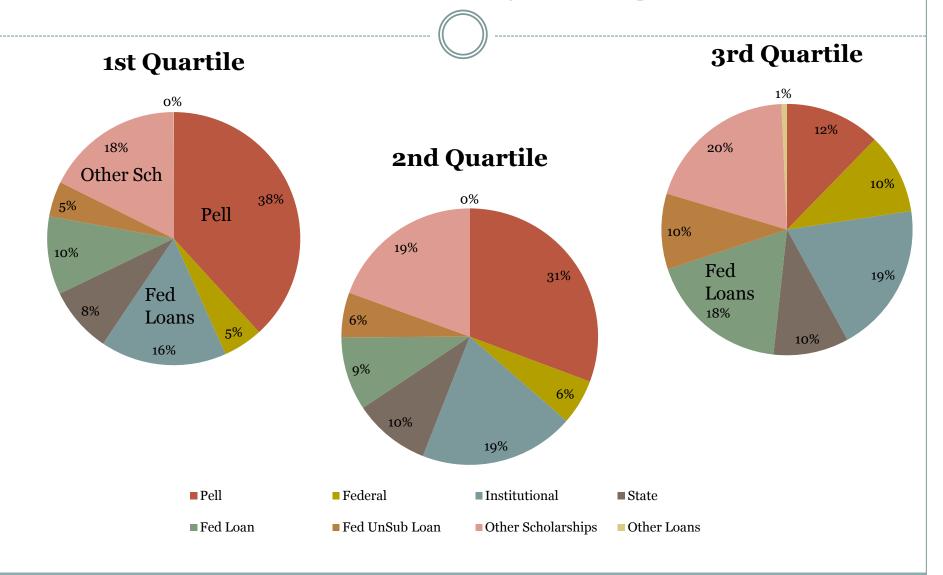
= 8,144

Total DPS Teachers, CO Licensure

1,766

	Number of Graduate
Preparation Institution	Teachers
Metropolitan State College of	
Denver	674
University of Colorado	
Denver	342
University of Northern	
Colorado	270
University of Phoenix	122
University of Colorado at	
Boulder	107

DPS Graduates Postsecondary Average Financial Aid



Only students with a completed FAFSA and applied or received aid are included. Quartiles based upon EFC.