Starting College with a Purpose

Katie Zaback, Senior Strategy Director: Data and Evidence for Complete College America

Carl Einhaus, Director of Student Affairs for the Colorado Department of Higher Education

Dr. Ian Macgillivrary, Director of Academic Affairs for the Colorado Department of Higher Education

Michael Vente, Research and Information Policy Officer for the Colorado Department of Higher Education

New Admission Policy

Carl Einhaus, Director of Student Affairs for the Colorado Department of Higher Education

New Admission Policy: The Why

- Policy requires that CCHE review the policy every three years
- Three years ago an a statewide admission task force recommended changes which CCHE approved
- CCHE is transitioning from inputs (admission) to outputs (retention and grad rates)



Higher Education
Admission Requirements (HEAR)

Current Admission Standards

The Index



CCHE Admission Eligibility Index, Revised August 2016

Combined Math + Evid		SAT (New)	400	540	620	710	780	840	880	920	960	1010	1050	1090	1130	1150	1190	1230	1270	1310	1340	1370	1410	1450	1480	1520	1560	
Based Reading & Writing (no essay)		Taken March 2016 & After	530	610	700	770	830	870	910	950	1000	1040	1080	1120	1140	1180	1220	1260	1300	1330	1360	1400	1440	1470	1510	1550	1590	1600
Combined Math +		SAT (Old)	400	500	550	610	690	750	800	840	880	930	970	1010	1050	1080	1120	1160	1200	1240	1280	1310	1350	1400	1440	1490	1550	
Critical Reading		Taken Before	-																									
(no essay)		March 2016	490	540	600	680	740	790	830	870	920	960	1000	1040	1070	1110	1150	1190	1230	1270	1300	1340	1390	1430	1480	1540	1590	1600
Composite (no essay)		ACT	<12	12	13	14	15	16	17	18	19	20	21	22	23	24	25	26	27	28	29	30	31	32	33	34	35	36
% H.S. Rank	H.S. GPA		•	û	û	1	1	1	1	1	\$	ı.	1	1	1	1	1	•	•	û	û	\$	\$	1	\$	1	1	û
0-1	0-1.3	444	45	47	49	51	53	55	57	59	61	63	65	68	70	72	74	76	78	80	82	84	86	88	90	93	95	97
2-3	1.4-1.5	444	49	51	53	55	57	59	61	63	65	67	69	72	74	76	78	80	82	84	86	88	90	92	94	97	99	101
4	1.6	합 합	51	53	55	57	59	61	63	65	67	69	71	74	76	78	80	82	84	86	88	90	92	94	96	99	101	103
5-6	1.7	合合合	52	54	56	58	60	62	64	66	68	70	72	75	77	79	81	83	85	87	89	91	93	95	97	100	102	104
7-8	1.8	合合合	54	56	58	60	62	64	66	68	70	72	74	77	79	81	83	85	87	89	91	93	95	97	99	102	104	106
9-10	1.9	습 습	56	58	60	62	64	66	68	70	72	74	76	79	81	83	85	87	89	91	93	95	97	99	101	104	106	108
11-12	2.0	44	58	60	62	64	66	68	70	72	74	76	78	81	83	85	87	89	91	93	95	97	99	101	103	106	108	110
13-15	2.1	合合合	60	62	64	66	68	70	72	74	76	78	80	83	85	87	89	91	93	95	97	99	101	103	105	108	110	112
16-18	2.2	台台	61	63	65	67	69	71	73	75	77	79	81	84	86	88	90	92	94	96	98	100	102	104	106	109	111	113
19-22	2.3	습 습	63	65	67	69	71	73	75	77	79	81	83	86	88	90	92	94	96	98	100	102	104	106	108	111	113	115
23-26	2.4	44	65	67	69	71	73	75	77	79	81	83	85	88	90	92	94	96	98	100	102	104	106	108	110	113	115	117
27-30	2.5	合合合	67	69	71	73	75	77	79	81	83	85	87	90	92	94	96	98	100	102	104	106	108	110	112	115	117	119
31-34	2.6	台台	69	71	73	75	77	79	81	83	85	87	89	92	94	96	98	100	102	104	106	108	110	112	114	117	119	121
35-38	2.7	444	70	72	74	76	78	80	82	84	86	88	90	93	95	97	99	101	103	105	107	109	111	113	115	118	120	122
39-43	2.8	合合合	72	74	76	78	80	82	84	86	88	90	92	95	97	99	101	103	105	107	109	111	113	115	117	120	122	124
44-48	2.9	合合合	74	76	78	80	82	84	86	88	90	92	94	97	99	101	103	105	107	109	111	113	115	117	119	122	124	126
49-53	3.0	\$ \$ \$	76	78	80	82	84	86	88	90	92	94	96	99	101	103	105	107	109	111	113	115	117	119	121	124	126	128
54-58	3.1	444	78	80	82	84	86	88	90	92	94	96	98	101	103	105	107	109	111	113	115	117	119	121	123	126	128	130
59-62	3.2	444	79	81	83	85	87	89	91	93	95	97	99	102	104	106	108	110	112	114	116	118	120	122	124	127	129	131
63-67	3.3	合合合	81	83	85	87	89	91	93	95	97	99	101	104	106	108	110	112	114	116	118	120	122	124	126	129	131	133
68-72	3.4	\$ \$ \$	83	85	87	89	91	93	95	97	99	101	103	106	108	110	112	114	116	118	120	122	124	126	128	131	133	135
73-76	3.5		85	87	89	91	93	95	97	99	101	103	105	108	110	112	114	116	118	120	122	124	126	128	130	133	135	137
77-81	3.6	444	87	89	91	93	95	97	99	101	103	105	107	110	112	114	116	118	120	122	124	126	128	130	132	135	137	139
82-85	3.7	444	88	90	92	94	96	98	100	102	104	106	108	111	113	115	117	119	121	123	125	127	129	131	133	136	138	140
86-89	3.8	444	90	92	94	96	98	100	102	104	106	108	110	113	115	117	119	121	123	125	127	129	131	133	135	138	140	142
90-92	3.9	444	92	94	96	98	100	102	104	106	108	110	112	115	117	119	121	123	125	127	129	131	133	135	137	140	142	144
93-100	4.0	444	94	96	98	100	102	104	106	108	110	112	114	117	119	121	123	125	127	129	131	133	135	137	139	142	144	146

Starting fall 2019, the CCHE Index will no longer be utilized. Instead, institutions will publish their mid-50% admission range for GPA and test scores (ACT and SAT).

Go to the Online Admission Standards Tool for more information: www.coadmissionstool.org



Higher Education Admission Standards (HEAR)

- ✓ English..... 4 Units
- ✓ Math...... 4 Units
- ✓ Natural Science..... 3 Units (2 lab)
- ✓ Social Sciences..... 3 Units (1 US or World)
- ✓ World Language..... 1 Unit
- ✓ Academic Electives 2 Units

New Admission Policy: The Summary

- 1. Begins fall 2019
- 2. The Index is RETIRING
- 3.50% mid-range of admitted students to institution will be used instead (e.g. 50% of admits had between 3.0 3.5 GPA, and between a 1100 1400 SAT)

New Admission Policy: The Summary

- 1.HEAR will still be used to explain rigor standards for seat-time education
- 2.But rigor can ALSO be demonstrated through competency-based education e.g. Capstones, CE courses, AP, IB, etc.
- 3. Rigor recommendations can vary by institution and program

New Admission Policy

GPA 50% Mid Range



ACT/SAT 50% Mid Range



Academic Rigor (many using HEAR)



Additional Considerations

New Admission Standards

New Admission Policy: An Example

Last year, the average admitted student at Ski Hill University had between:

- A 3.0-3.5 GPA;
- 1100-1400 on the SAT;
- Good mix and rigor of academic courses; and
- Was involved in leadership and extracurricular activities




Online, interactive tool

Provides admission standard information for Colorado public colleges and universities

Also private non-profit institutions



Motivated by new Admission Policy (fall 2019)



More descriptive than the Index and HEAR



Mid 50% of GPA and test scores instead of minimums

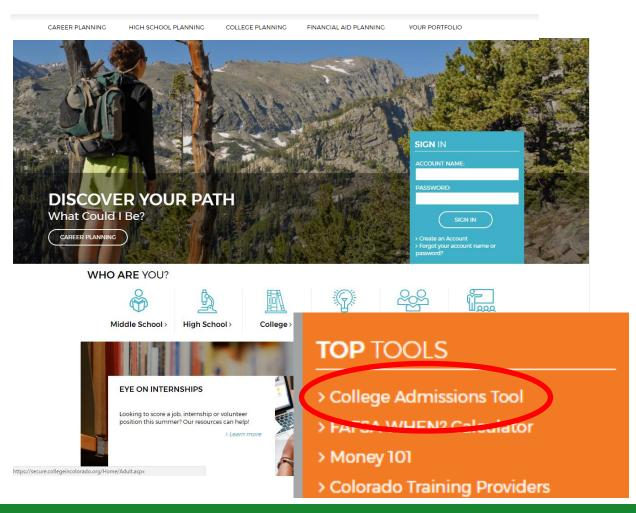


Planner for ALL ages (the earlier the better!)

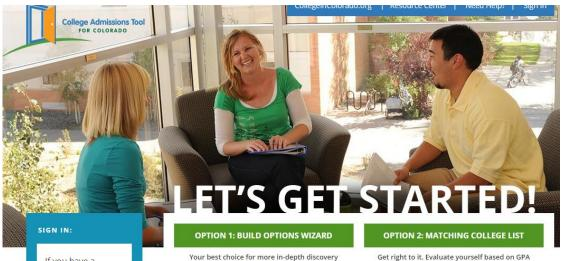




Located on the updated College In Colorado home page!



https://www.coadmissionstool.org/



If you have a CollegeInColorado account >Sign In

and test scores.

Make your dream school a reality.

and understanding.

This tool will help you find out how the classes you take, your GPA and test scores compare to Colorado college's and university's admission standards. And, if you choose to attend a technical or community college, you can explore that pathway as well.

You can and <u>should</u> continue your education beyond a high school diploma or GED/HiSET/TASC.

- 97% of jobs on Colorado's *Tier 1 job list typically demand some form of education beyond high school.
- Would you rather make \$50,196 or \$31, 280 a year? In 2015, the median annual income for Coloradoans with a four-year college degree was more than \$50K and only about \$31K for a high school graduate or equivalent.
- The unemployment rate for Coloradoans with a four-year or higher college degree was

Now with videos!



Freshman Admission Standards





Ensuring College-Readiness and Applicability of Credits Earned During High School

Dr. Ian K. Macgillivray, Director of Academic Affairs for the Colorado Department of Higher Education



Checklist for GT Pathways General Education Credit Earned While in High School

Dr. Ian K. Macgillivray, Director of Academic Affairs for the Colorado Department of Higher Education

Launch My Career Colorado

Michael Vente, Research and Information Policy Officer for the Colorado Department of Higher Education

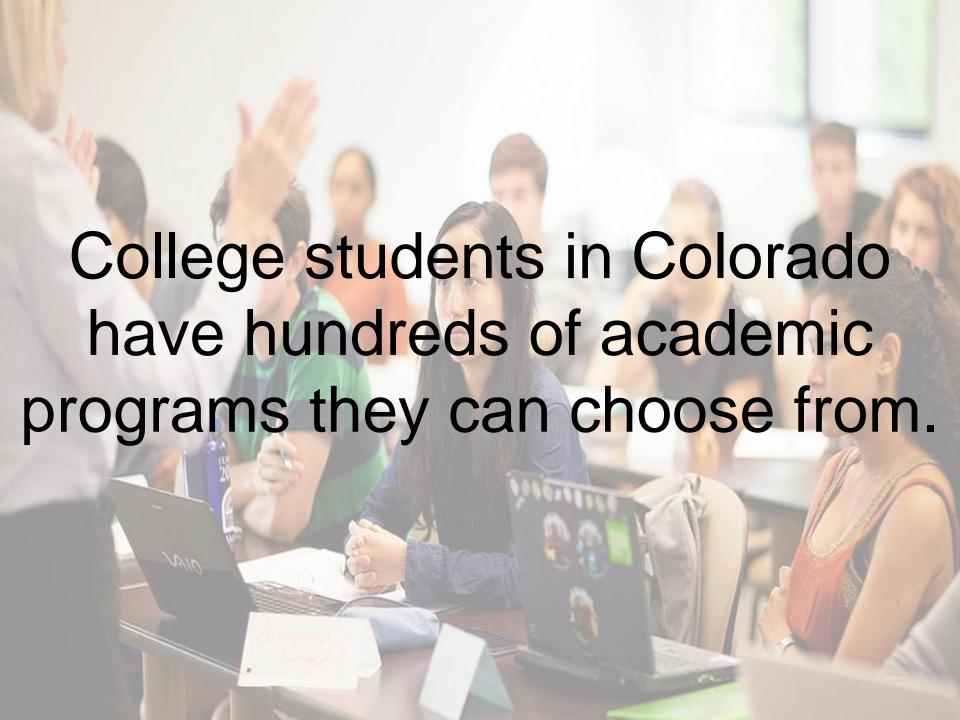


LaunchMyCareerColorado

https://launchmycareercolorado.org/

Presentation Resources for Partners in Colorado

Michael Vente, Research and Inforamtion Policy Officer Colorado Department of Higher Education





But which ones are likely to lead to well-paying careers and a good life?

Tackling Today's Postsecondary Education Challenges




40% of students start but do not finish postsecondary education.



50% of students are under- or unemployed following graduation or would have selected a different post-secondary program if they had it to do all over again.

With the support of USA Funds, LaunchMyCareer supports "Completion with a Purpose."



A focus on ...

- 1 Hot Jobs
 - 2 Hot Skills

High Return on Investment



Some of the Hot Jobs in Colorado

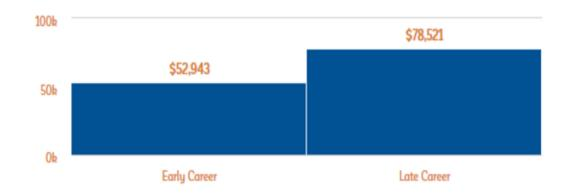
Registered Nurses
Accountants and Auditors
Software Developers
Market Research Analysts
Construction Managers



How much might I earn?

Registered Nurses in Colorado

Eamings Over Time





Will there be jobs?

Registered Nurses in Colorado

Available Jobs

44,842 Current Jobs

Projected to be

59,657 by 2022

That's a percent change of

33.0%



Activities associated with growing jobs are hot skills.



Some of the Hot Skills in Colorado

Leading colleagues
Leveraging social media
Managing budgets
Coding, web and app design
Health and wellness education



How much will this credential pay off, economically and personally?





LaunchMyCareer uses data from the state about how much students make 1 year, 3 years, 5 years, and 10 years after graduation.



LaunchMyCareer estimates how much more graduates might earn over the next 20 years, compared to high school graduates.

BA in Computer Science

CU Boulder

\$876,000 more over 20 years



AAS in Dental Hygiene

Colorado Northwestern Community College

\$485,000 more over 20 years



Certificate in Legal Studies

Arapahoe Community
College

\$441,000 more over 20 years

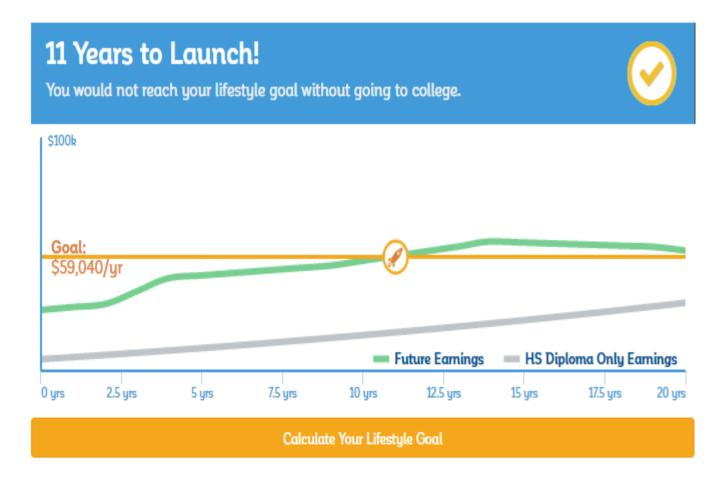


But it isn't just about how much you earn. It's about achieving the life you would like to lead!



For students just starting out, we translate information about earnings into "time to launch."









For working adults, we focus on when they will begin to "break even."





Already started your career?







We share information about what Gallup is learning about graduates' work experiences.

Deep interest in the work they do.




Have the ideal job for them.



Satisfied with personal life today.





Join us in helping them find their best course!

LaunchMyCareerColorado.org

Mark Schneider Vice-President and Institute Fellow American Institutes for Research mschneider@air.org

